



Recognized by Apple as a distinguished school for innovation, leadership, and educational excellence.

FALL 2021 FACT SHEET

2373

911
PART-TIME STUDENTS

3284
TOTAL ENROLLMENT

AVERAGE CLASS SIZE: 16.58

Student 8560

Achieving a grade of "C" or better in a given program

TRANSFER SUCCESS

Third-year GPA of Academic transfer students
(who graduate from Northeast Mississippi
Community College and/or transfer to four-year senior
colleges) compared to third-year native university
students at all Mississippi four-year institutions

NEMCC TRANSFER	3.30
All Native IHL STUDENTS	3.23

Health Sciences 91% Employed Graduates Business & Engineering Technology 77% Employed Graduates

HEALTH SCIENCE LICENSURE PASS RATE

This stat has been greater than 80% for the past 5 years



awarded by



awarded by



awarded by



awarded by



awarded by



awarded by



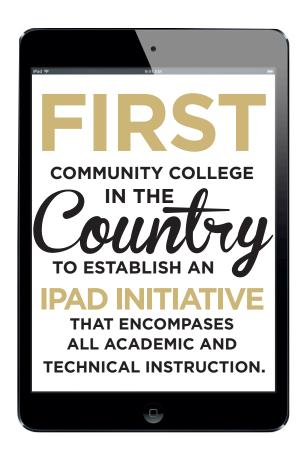








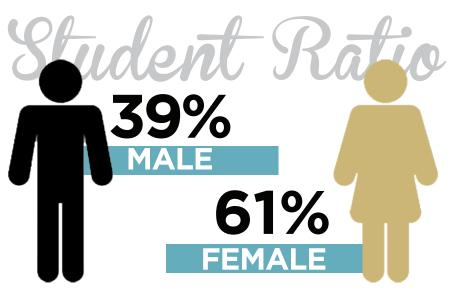




AVERAGE 19.3
ACT SCORE

55.7%

OF STUDENTS
MERITING
AN ACT
SCHOLARSHIP







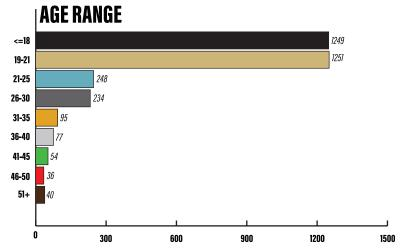


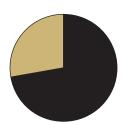


NORTHEAST

MISSISSIPPI COMMUNITY COLLEG

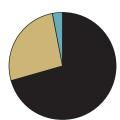
Clance



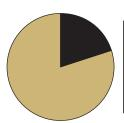


ENROLLMENT STATUS Full-Time 72.26% 2373 Part-Time 27.74% 911 Total 3284

CLASSIFICATION			
Freshman	59.56%	1956	
Sophomore	40.44%	1328	
Total		3284	



PROGRAM			
Academic	70.65%	2320	
Technical	26.40%	867	
Vocational	2.95%	97	
Total		3284	



RESIDENCE			
On Campus	20.10%	660	
Off Campus	79.90%	2624	
Total		3284	

American Indian/Alaskan Native Asian Black Hispanic Multiple Races Unknown Pacific Islander 0 500 1000 1500 2000 2500

