



Recognized by Apple as a distinguished school for innovation, leadership, and educational excellence.

### FALL 2020 FACT SHEET

2488

**FULL-TIME STUDENTS** 

**755** 

PART-TIME STUDENTS

**3243** 

TOTAL ENROLLMENT

AVERAGE CLASS SIZE: 20.2

Success Rate:

Seated

2019

80%

83%

Virtual

69%

77%

Dual Enrolled

96%

95%

Overall

77%

81%

\*Due to the Covid-19 pandemic, all classes transitioned to online mid-semester

## TRANSFER SUCCESS

Academic Transfer students who graduate from NEMCC and/or transfer to four-year senior colleges, cumulative GPAs compared to four-year senior college cumulative GPA.

NEMCC TRANSFER	3.3
OTHER COMMUNITY COLLEGE TRANSFER	3.3
All Native IHL STUDENTS	3.2

#### **JOB PLACEMENT RATE:**

Health Sciences



Business & Engineering Technology



HEALTH SCIENCE LICENSURE PASS RATE

This stat has been greater than 85% for the past 4 years



awarded by



awarded by



awarded by



awarded by



awarded by



awarded by



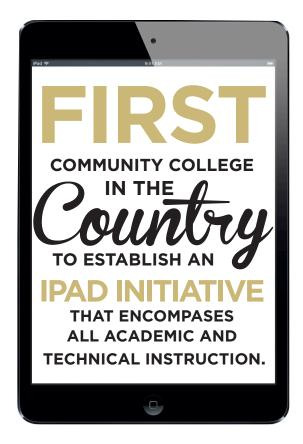








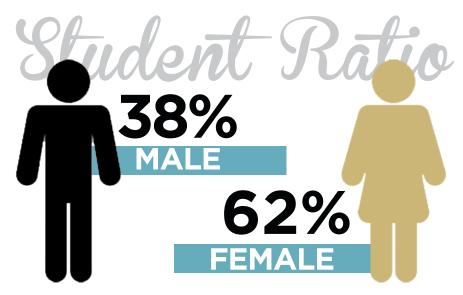




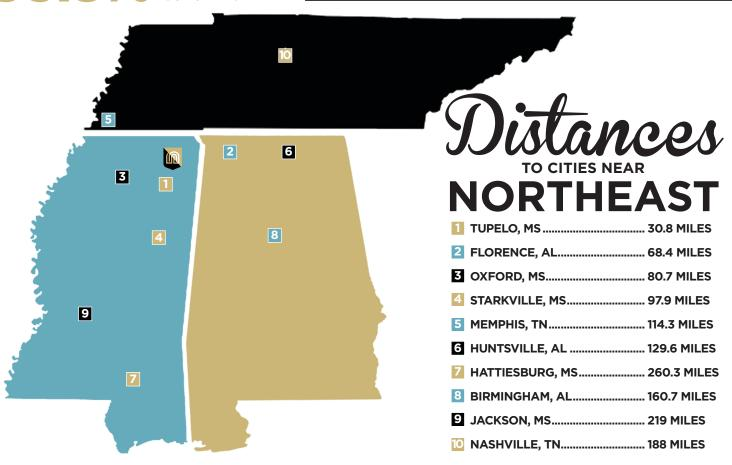
AVERAGE 19.4
ACT SCORE 19.4

53.5%

OF STUDENTS MERITING AN ACT SCHOLARSHIP







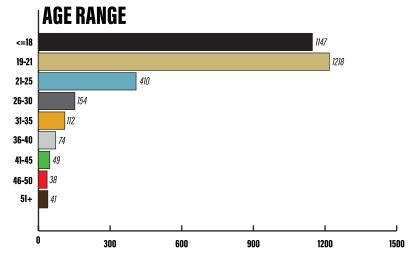




## NORTHEAST

MISSISSIPPI COMMUNITY COLLEG

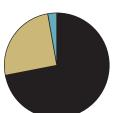
# Clance



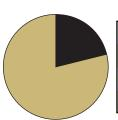


<b>ENROLLMENT STATUS</b>		
Full-Time	76.7%	2488
Part-Time	23.3%	755
Total		3243

CLASSIFICATION			
Freshman	56%	1826	
Sophomore	44%	1417	
Total		3243	



PR	OGRAM	
Academic	72.2%	2341
Technical	25.2%	818
Vocational	2.6%	84
Total		3243



RESIDENCE		
On Campus	21.2%	687
Off Campus	78.8%	2556
Total		3243

