

### SPRING 2020 FACT SHEET

2388
FULL-TIME STUDENTS

773
PART-TIME STUDENTS

3161

AVERAGE CLASS SIZE: 20.2

Student

84.2%

Achieving a grade of "C" or better in a given program

## TRANSFER SUCCESS

Academic Transfer students who graduate from NEMCC and/or transfer to four-year senior colleges, cumulative GPAs compared to four-year senior college cumulative GPA.

University of Mississippi	GPA	Student count
NEMCC Transfers	3.18	126
Native UM students	3.12	2923
Mississippi State University	GPA	Student count
NEMCC Transfers	2.99	89

#### **JOB PLACEMENT RATE:**

Health Sciences



Business & Engineering Technology



HEALTH SCIENCE LICENSURE PASS RATE

This stat has been greater than 80% for the past 4 years



awarded by



awarded by



awarded by



awarded by



awarded by



awarded by



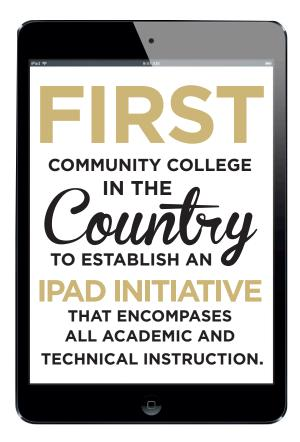










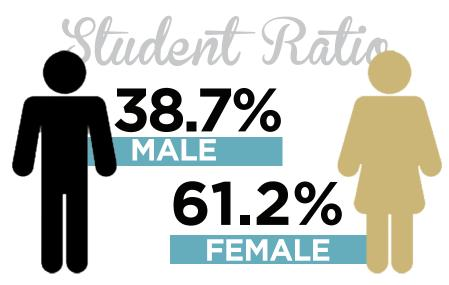


AVERAGE 19.6

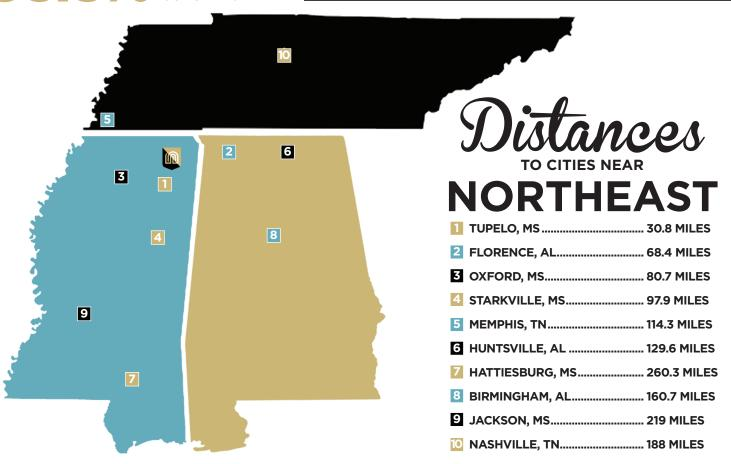
ACT SCORE 19.6

WITH OF STUDENTS

58-89/ OF STUDENT MERITING AN ACT SCHOLARSHI







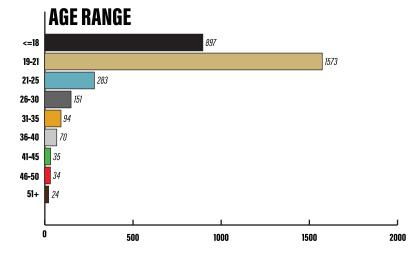


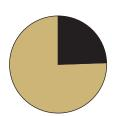


## NORTHEAST

MISSISSIPPI COMMUNITY COLLEG

# Clance

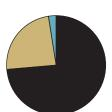




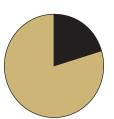
ENROLLMENT STATUS			
Full-Time	75.5%	2388	
Part-Time	224.5%	773	
Total		3161	



CLASSIFICATION			
Freshman	50.5%	1596	
Sophomore	49.5%	1565	
Total		3161	



PROGRAM			
Academic	73.7%	2331	
Technical	23.9%	757	
Vocational	2.3%	73	
Total		3161	



RESIDENCE		
On Campus	20.4%	646
Off Campus	79.6%	2515
Total		3161

