

### FALL 2019 FACT SHEET

2836
FULL-TIME STUDENTS

844
PART-TIME STUDENTS

3680

AVERAGE CLASS SIZE: 20.2

Success

84.2%

Achieving a grade of "C" or better in a given program

## TRANSFER SUCCESS

Academic Transfer students who graduate from NEMCC and/or transfer to four-year senior colleges, cumulative GPAs compared to four-year senior college cumulative GPA.

University of Mississippi	GPA	Student count
NEMCC Transfers	3.18	126
Native UM students	3.12	2923
Mississippi State University	GPA	Student count
Mississippi State University NEMCC Transfers	<b>GPA</b> 2.99	Student count 89

#### **JOB PLACEMENT RATE:**

Health Sciences

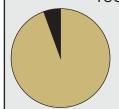


96.2%

153 of the 159 graduates are currently employed in their field.

Employed Graduates

Business & Engineering Technology



94%

119 of the 126 graduates are currently employed in their field.

Employed Graduates

HEALTH SCIENCE LICENSURE PASS RATE

This stat has been greater than 80% for the past 4 years



awarded by



awarded by



awarded by



awarded by



awarded by



awarded by



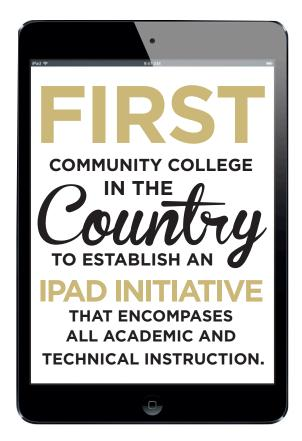








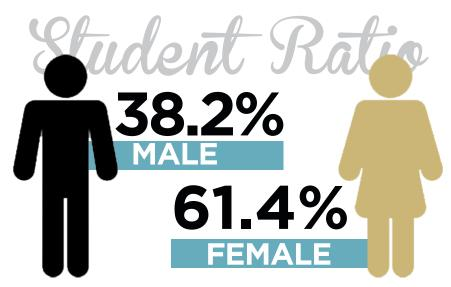




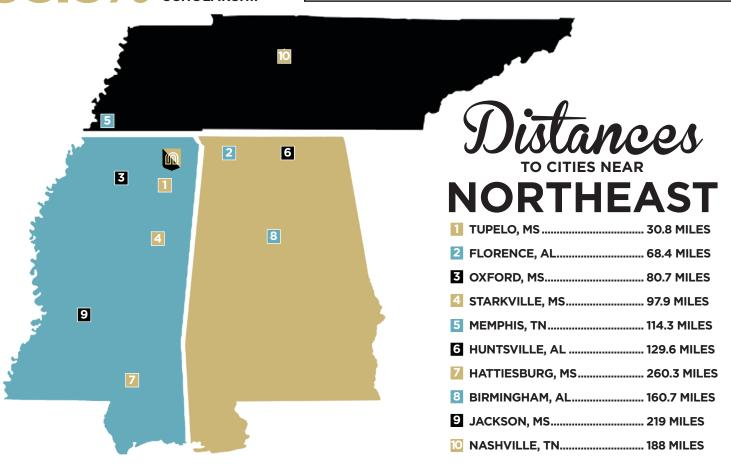
AVERAGE 19.6

WITH OF STUDENTS

OF STUDENTS
MERITING
AN ACT
SCHOLARSHIP







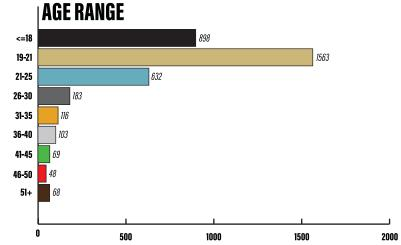


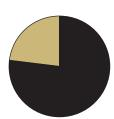


## NORTHEAST

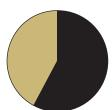
MISSISSIPPI COMMUNITY COLLEGE

# Clance

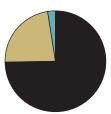




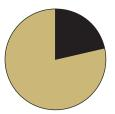
<b>ENROLLMENT STATUS</b>			
Full-Time	77.1%	2836	
Part-Time	22.9%	844	
Total		3680	



CLASSIFICATION			
Freshman	58%	2133	
Sophomore	42%	1547	
Total		3680	



PROGRAM			
Academic	75%	2759	
Technical	22.6%	831	
Vocational	2.4%	90	
Total		3680	



RESIDENCE		
On Campus	21.5%	792
Off Campus	78.5%	2888
Total		3680

